


**Description**: Do-Everything Antenna Bracket

**PART NUMBER: BRKXXXX** 

**Series: Antenna Accessories** 



#### Features:

- Universal multipurpose design
- U-Bolts & washers included
- Weight 1.54 lb
- Material: Carbon Steel
- RoHS compliant
- Features for cable management



## **Applications:**

- I-beam mounting
- Ceiling mounting
- Pole mounting
- Wall mounting
- Fits a variety of antenna types:
  - Direct mount antenna with radome. (BRK0003; BRK0004)
  - Baton style omni antennas (BRK0003; BRK0004)
  - Adhesive mount antennas
  - NMO mount (BRK0005)
  - DAS antenna (BRK0005)

All dimensions are in mm / inches

Issue: 1912

In the effort to improve our products, we reserve the right to make changes judged to be necessary. CONFIDENTIAL AND PROPRIETARY INFORMATION

This document contains confidential and proprietary information of Pulse Electronics, Inc. (Pulse) and is protected by copyright, trade secret and other state and federal laws. Its receipt or possession does not convey any rights to reproduce, disclose its contents, or to manufacture, use or sell anything it may describe. Reproduction, disclosure or use without specific written authorization of Pulse is strictly forbidden.

For more information:

Pulse Worldwide Headquarters 15255 Innovation Drive #100 San Diego, CA 92128 USA Tel:1-858-674-8100 Pulse/Larsen Antennas 18110 SE 34<sup>th</sup> St Bldg 2 Suite 250 Vancouver, WA 98683 USA Tel: 1-360-944-7551 Europe Headquarters Pulse GmbH & Do, KG Zeppelinstrasse 15 Herrenberg, Germany Tel: 49 7032 7806 0 Pulse (Suzhou) Wireless Products Co, Inc. 99 Huo Ju Road(#29 Bldg,4<sup>th</sup> Phase Suzhou New District Jiangsu Province, Suzhou 215009 PR China Tel: 86 512 6807 9998



**Description**: Do-Everything Antenna Bracket

Series: Antenna Accessories

PART NUMBER: BRKXXXX

#### **MECHANICAL SPECIFICATIONS**

Overall Length 8.23x6.30x2.95 inch

Weight 1.54 lb (Just bracket weight)

Material Carbon Steel with Dacroment finish

(see Appendix A for details)

#### **ENVIRONMENTAL SPECIFICATIONS**

**Operating Temperature** -40~+85°C

Storage Temperature -40~+85°C

**RoHS Compliant** Yes

Salt Mist 96H

## **MECHANICAL COMPONENTS**

P/N	COMPONENTS	WEIGHT
BRK0003	Bracket + 2pcs Plug Bolt + 2pcs M8 Bolt + 1set "U" bolt	1KG
BRK0004	Bracket + 2pcs Plug Bolt + 2pcs M8 Bolt	0.8KG
BRK0005	Bracket + 2pcs Plug Bolt + 2pcs M8 Bolt + 1set "U" bolt	1KG













**Description**: Do-Everything Antenna Bracket

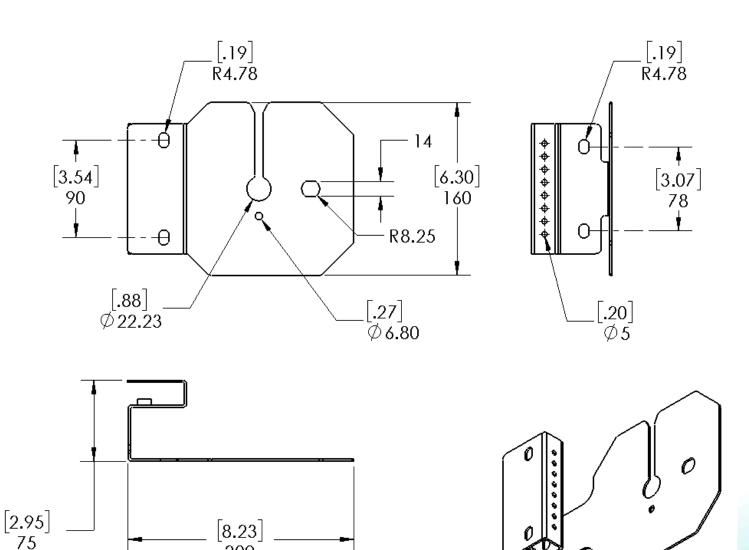
**Series: Antenna Accessories** 

**PART NUMBER: BRKXXXX** 

### **MECHANICAL DRAWING**

# BRACKET (BRK0003; BRK0004)

Direct Mount, Multiband and SMA Bulkhead Antennas











. . . . . . . . .

**Description**: Do-Everything Antenna Bracket

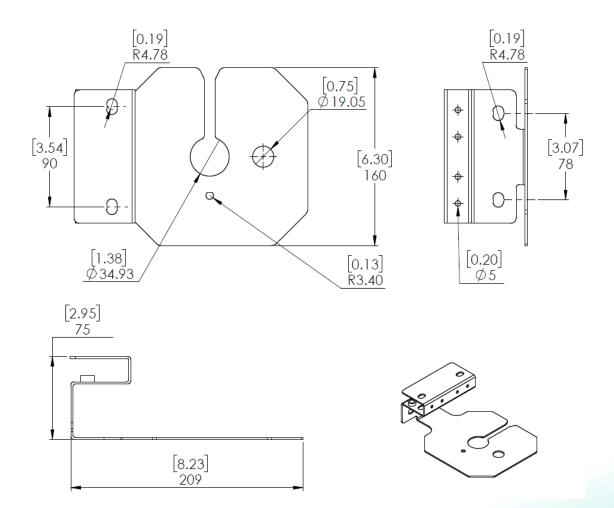
**PART NUMBER: BRKXXXX** 

**Series: Antenna Accessories** 

#### **MECHANICAL DRAWING**

# **BRACKET (BRK005)**

DAS, NMO, and SMA Bulkhead Mounted Antennas





**Description**: Do-Everything Antenna Bracket

Series: Antenna Accessories

**PART NUMBER: BRKXXXX** 

### **MECHANICAL DRAWING**

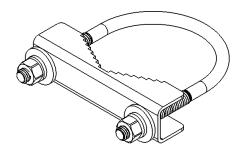
# Other Accessories:

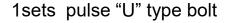
Choose necessary parts according to the using environment.

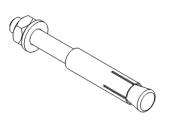
M8 bolt used for attachment to I-beam, "U" bolt used for attachment to pole, plug bolt used for attachment to wall.



2pcs M8 bolt







2pcs 5/16-18 UNC plug bolt Alternatively M8 Bolt may be used





**Series: Antenna Accessories** 

**Description**: Do-Everything Antenna Bracket

**PART NUMBER: BRKXXXX** 

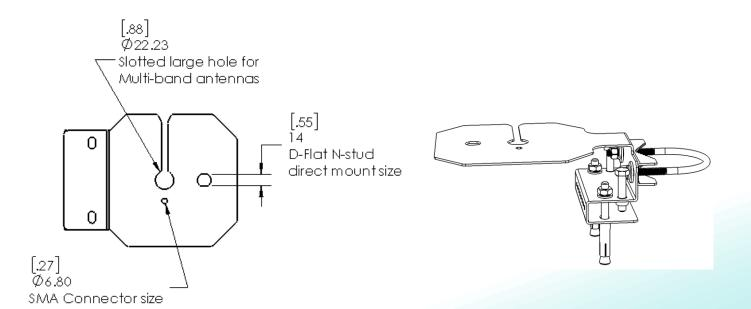
#### **Installation Instruction**

# INSTALLATION(BRK0003; BRK0004):

This Bracket is used to allow Pulse multi-band antennas, radome omniantennas and small stick antenna to be attached to I-beam, pole and to wall.

# 3 Hole Sizes for 3 types of antennas:

- Slotted large hole for Multi-band antennas
- D-Flat N-stud direct mount size
- SMA Bulkhead Connector size







**Description**: Do-Everything Antenna Bracket

Series: Antenna Accessories

PART NUMBER: BRKXXXX

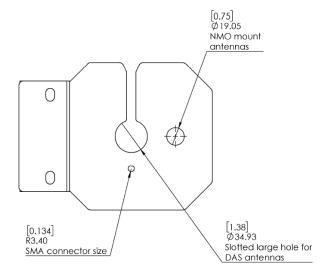
#### **Installation Instruction**

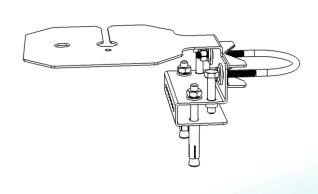
# **INSTALLATION (BRK0005):**

This Bracket is used to allow Pulse DAS antennas, NMO antennas and small stick antenna to be attached to I-beam, pole and to wall.

## 3 Hole Sizes for 3 types of antennas:

- Slotted large hole for DAS antennas
- NMO direct mount antennas.
- SMA Bulkhead Connector size







**Description**: Do-Everything Antenna Bracket

**Series: Antenna Accessories** 

**PART NUMBER: BRKXXXX** 

#### Installation small stick antennas to bracket

1. As shown in Figures 2&3. assemble jumper to bracket ,and then install small stick antenna as shown in Figure 1.

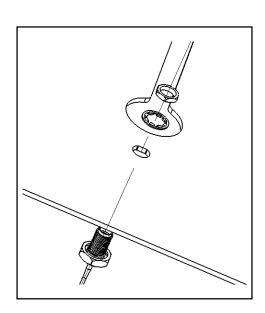


Figure 2.

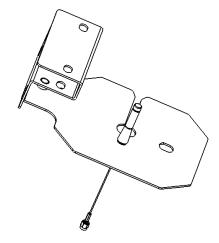


Figure 1.

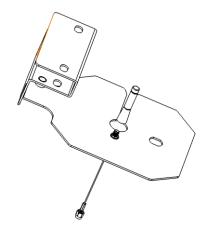


Figure 3.



**Description**: Do-Everything Antenna Bracket

Series: Antenna Accessories

#### **PART NUMBER: BRKXXXX**

## Installation Instruction-attached to I-beam

- 1. As shown in Figures 1 and 2,preassemble antenna to bracket.
- As shown in Figures 3 and 4, attach the bracket + pre-assembled antenna to bottom edge surface, and antenna downward. Bracket components assemble as below figure 5.
- 3. Bracket comments assemble with I-beam as below figure 5.

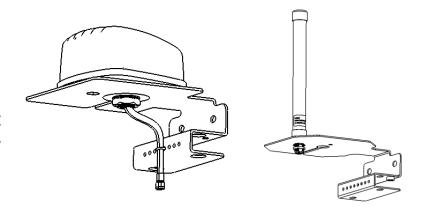


Figure 1.

Figure 2.

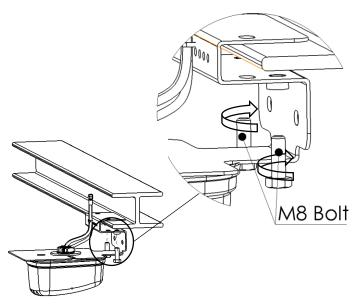


Figure 5.

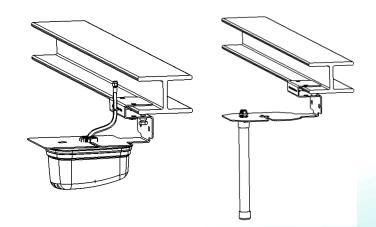


Figure 3.

Figure 4.



**Description**: Do-Everything Antenna Bracket

**PART NUMBER: BRKXXXX** 

## **Series: Antenna Accessories**

## Installation Instruction-attached to vertical pole

- 1. As shown in Figures 1 and 2,preassemble antenna to bracket.
- As shown in Figures 3 and 4, attach
  the bracket + pre-assembled
  antenna to the top of pole, the top
  surface of the mounting pole
  should not exceed the top surface
  of the mounting bracket ,
  otherwise the antenna radiation
  may be negatively affected.
- 3. Bracket components assemble as below figure 5.
- 4. Usable pipe max diameter 70mm.

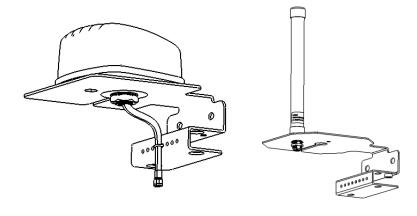


Figure 1.

Figure 2.

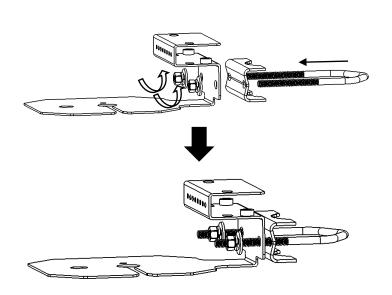


Figure 5.

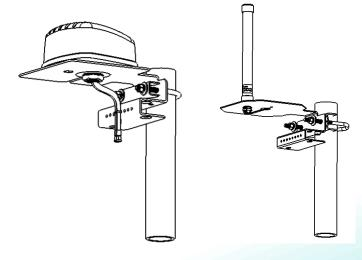


Figure 3.

Figure 4.



**Description**: Do-Everything Antenna Bracket

**Series: Antenna Accessories** 

**PART NUMBER: BRKXXXX** 

#### Installation Instruction-attached to wall

- 1. As shown in Figures 1 and 2, preassemble antenna to bracket.
- 2. As shown in figure 5 ,drill a  $\Phi$ 12mm (  $\Phi$  0.472") , 55mm (2.165")depth hole one the wall .

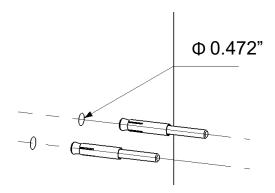


Figure 5.

3. Assemble bracket components as below figure 6

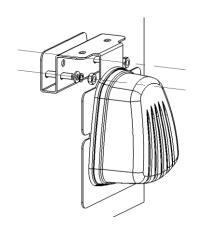


Figure 6.

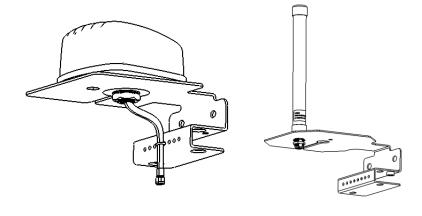


Figure 1.

Figure 2.

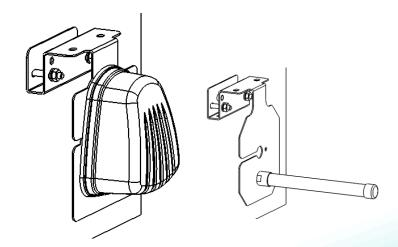


Figure 3.

Figure 4.



**Description**: Do-Everything Antenna Bracket

PART NUMBER: BRKXXXX

**Series: Antenna Accessories** 

## **Environmental Conditions**

## Humidity

Moisture resistance 6 cycles at 55°C

Paragraph 5.2 of standard NF-EN-60068-2-30

+95% RH @ +25°C for 12 h and +55°C for 12h in 6 cycles (= 6 days)

Total: 144 hours

#### Salt Mist

96H NSS /Paragraph 6.5 of standard NF -EN ISO9227 5% NaCl spray for 96 h, @ +35°C , +95% RH

## Temperature Cycle

- 1. Room Temperature to -40°C (2hours)
- 2. Storage for 2 hours at -40°C
- 3. -40°C to 85°C (2hours)
- 4. Storage for 2 hours at 85°C
- 5. 85°C to -40°C (2hours)
- 6. Repeat from 2 to 5 for 5 cycles
- 7. -40°C increase to room temperature within 2 hours





**Description**: Do-Everything Antenna Bracket

**Series: Antenna Accessories** 

PART NUMBER: BRKXXXX

## **Environmental Conditions**

## Storage Temperature

-40°C / +85°C

- 1. Room Temperature at -40°C within 2 hours;
- 2. Storage for 16 hours at -40°C;
- 3. -40°C room temperature within 2 hours

Total: 20 hours

- 1. Room Temperature at +85°C within 2 hours
- 2. Storage for 16 hours at +85°C;
- 3. +85°C room temperature within 2 hours

Total: 20 hours



**Description**: Do-Everything Antenna Bracket

**PART NUMBER: BRKXXXX** 

**Series: Antenna Accessories** 

#### **PACKAGING**

1pc bracket per PE bag.

6pcs bracket per package box.

Package box: 558mm\*386mm\*210mm.



**Description**: Do-Everything Antenna Bracket

**PART NUMBER: BRKXXXX** 

**Series: Antenna Accessories** 

## **APPLICATION**

# **Attached To Pole**



Contact Factory for updated bracket details about installing bracket on horizontal pipe

Issue: 1912





**Description**: Do-Everything Antenna Bracket

**PART NUMBER: BRKXXXX** 

**Series: Antenna Accessories** 

#### **APPLICATION**

# Attached To I-Beam









**Description**: Do-Everything Antenna Bracket

**PART NUMBER: BRKXXXX** 

## **Series: Antenna Accessories**

#### **APPENDIX A**

Dacromet plating is a new type of surface treatment, compared with the traditional electroplating process, it is also a kind of "green" plating Dacromet. The benefits are:

- 1. **Super corrosion resistance**: the thickness of Dacromet coating is only 4 to 8 microns, but its rust prevention beats the traditional electric galvanized, hot dip galvanized coating by 7 to 10 times. Using Dacromet processing for standard parts can withstand salt spray test of 1200 h above.
- 2. No hydrogen brittleness: Dacromet process avoids hydrogen embrittlement phenomenon, so the dacromet coating is very suitable for mechanical parts.

- 3. **The high heat resistance**: Dacromet can resist the corrosion due to high temperature, heat temperature can reach more than 300 °C. For the traditional galvanized process, parts do not resist temperature over 100 °C.
- 4. **High binding force performance**: Dacromet coating has good adhesion with metal substrate, and with other additional coating has strong adhesion, after processing parts it is easy to spray painting, and the adhesion strength of the organic coating even better than the phosphating film.

# **Mouser Electronics**

**Authorized Distributor** 

Click to View Pricing, Inventory, Delivery & Lifecycle Information:

## Pulse:

BRK0003 BRK0004